

UNDERCOUNTER | WU-0100-AC

AIR COOLED

KEY FEATURES:

- Stainess-steel exterior (durable & rust-resistant)
- Up to 105 lbs of ice production per 24 hrs
- 27 lbs of ice storage
- Control board diagnostics
- Improved freezing surface technology
- · Easy access to the front air filter
- Stainless steel legs for height adjustment
- Air ventilation (front air in and out)
- Ice shape (full cube)
- Easy exchange front load built in water filter

STANDARD WARRANTY:

· Ice Maker: 3-Year Parts & Labor

Evaporator: 5-Year Parts & Labor

Compressor: 5-Year Parts & 3-Year Labor





Remove the air filter by sliding forward



Built-in air ventilation (located in the front in/out) for optimal air flow to produce ice



A filter is required for this machine to operate. If your machine stops producing ice, it is likely time to replace this filter. It is recommended that you replace the filter every 6 months, or more often depending on the quality of your water.

CERTIFICATIONS



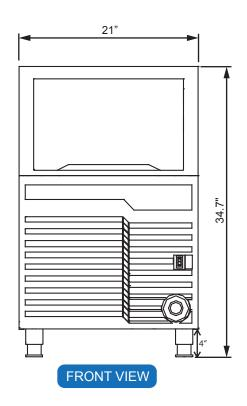


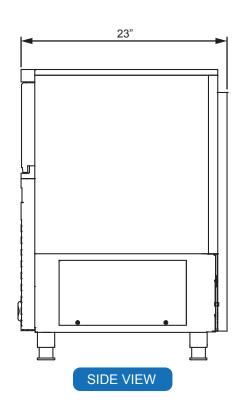


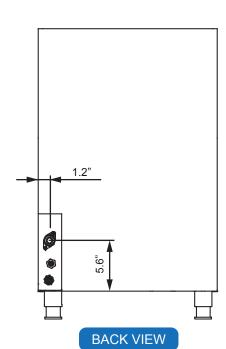




PLAN VIEW







MODEL	DIMENSIONS	WIDTH	DEPTH	HEIGHT	WEIGHT
WU-0100-AC	Inch	21"	23"	34.7"	112 lbs (Net)

SPECIFICATIONS								
		Ice Production	Production per 24 hrs	D			Minimum	
Model	Ice Shape	70 °F Air/ 50 °F Water	90 °F Air/ 70 °F Water	Water usage Gal / 100 lbs ice	Power kWh / 100 lbs ice	Electrical (V/Hz/ph)	Condenser	Circuit Breaker (A)
WU-0100-AC	Cube	105 lbs	74 lbs	19	9.39	115 / 60 / 1	Air Cooled	15

OPERATING LIMITS	MIN	MAX	
AMBIENT TEMP RANGE	50 °F	100 °F	
WATER TEMP RANGE	50 °F	90 °F	
WATER PRESSURE	20 psi (1.38 bar)	80 psi (5.52 bar)	



ICE SHAPE (CUBE)

7/8" x 7/8" x 7/8"

